
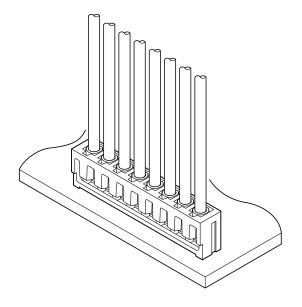


SGN CONNECTOR

Board-in Crimp style connectors



A dimension of 2.0mm pitch, 4.0mm mounting height and 2.9mm depth. This board-in type connector will enhance the mounting density of the PC board even further as well as improve rationalization and reduce the total cost of production. This product will be suitable for the internal connector of low profile equipment, such as audio equipment (including car audio) and the STB.



Features -

• Low profile design

Despite its top entry style, as a result of restraining the connector height, equipment can be designed without wasting internal space.

Surface usage on the PC board is reduced

SGN connector is much smaller in width than existing product. This will help to reduce surface usage without changing the cable.

Reliable mounting

The spring feature of the contact part to the PC board will contribute to accommodate the connector securely even before soldering.

One touch connection

A one-touch operation to make multiple circuit jumper connection will realize rationalization of production.

Specifications —

- Current rating: 2A AC, DC (AWG #24)
- Voltage rating: 250V AC, DC
- Temperature range: -25℃ to +85℃

(including temperature rise in applying

electrical current)

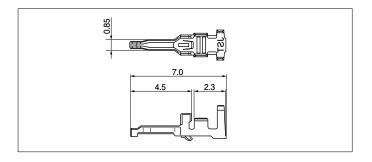
- Insulation resistance: $1,000M\Omega$ min.
- Withstanding voltage 650V AC/minute
- Applicable wire: AWG #28 to #24
- Applicable PC board thickness: 1.2 to1.6mm
- * Compliant with RoHS.
- * Refer to "General Instruction and Notice when using Terminals and Connectors" at the end of this catalog.
- * Contact JST for details.

Standards -

Recognized E60389

SGN CONNECTOR

Contact -



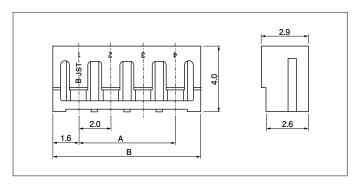
Model No.	Applicable wire			Q'ty / reel	
Model No.	mm ²	AWG#	Insulation O.D. (mm)	Q ty / leel	
SGN-002T-0.8S	0.08 to 0.22	28 to 24	1.0 to 1.4	14,000	
				_	

Material and Finish

Brass, copper-undercoated, tin-plated (reflow treatment)

RoHS compliance This product displays (LF)(SN) on a label.

Housing -



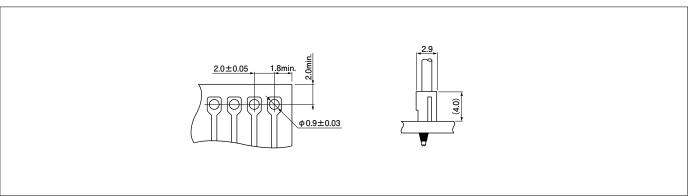
	Model No.	Dimensions (mm)		Q'tv /
circuits		Α	В	Q'ty / bag
8	8P-SGN	14.0	17.2	1,000
13	3P-SGN	24.0	27.2	1,000
14	4P-SGN	26.5	29.2	1,000

Material

PA 66, UL94V-0, natural (white)

RoHS compliance

PC board layout (viewed from soldering side) and Assembly layout -



Note:

- 1. Tolerances are non-cumulative: \pm 0.05mm for all centers.
- Hole dimensions differ according to the type of PC board and piercing method.The dimensions above should serve as a guideline. Contact JST for details.


SGN CONNECTOR

Model number allocation -

Contact

Series name Applicable wire range: 002···AWG #28 to #24 Surface finish: T···Copper-undercoated, tin-plated (reflow treatment) Terminal size Shape: S···Straight

Housing



Crimping machine, Applicator -

Contact	Crimping	Applicator			
Contact	machine	Crimp applicator	Dies	Crimp applicator with dies	
SGN-002T-0.8S	AP-K2N	MKS-L	MK/SGN-002-08	APLMK SGN002-08	

Note: Contact JST for fully automatic crimping applicator.