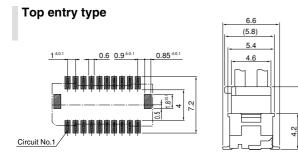


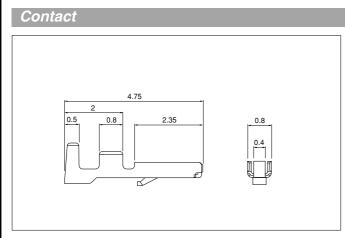
Developed for PDP, LCD or small electronics equipment. This is a dual-row small crimp type connector with a secure locking system or without-designed for different applications. The PC board layout is compatible with that of existing SHD connector, which allows for replacement of the above existing connector.

- Secure housing lock structure (for locking type)
- Prevent deformation of contacts
- A contact lock structure
- Strong structure against external force



Note: 1. The above figure is the figure viewed from the connector mounting side. 2. Tolerances are non-cumulative: ±0.1mm for all centers.

The dimensions above should serve as a guideline. Contact JST for details.

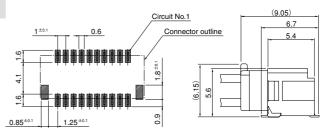


Specifications	5
----------------	---

- Current rating: 1.0 A AC, DC (AWG #28)
- Voltage rating: 50 V AC, DC
- Temperature range: -25°C to +85°C (including temperature rise in applying electrical current)
- Contact resistance: Initial value/ 30 mΩ max. After environmental tests/ 40 mΩ max.
- Insulation resistance: 100 M Ω min.
- Withstanding voltage: 500 VAC/minute
- * Refer to "General Instruction and Notice when using Terminals and Connectors" at the end of this catalog.
- * Contact JST for details.
- * Compliant with RoHS.

Standards ·

- Recognized E60389
- Ecertified LR20812
- Side entry type



Model No.	Applicable wire		Insulation O.D. (mm)	Q'tv / reel			
	mm ²	AWG#					
SSHL-003GA1-P0.2	0.032~0.08 32~28		0.4~0.8	41,000			
Material and Finish							

Phosphor bronze, nickel-undercoated, Mating part; gold-plated, Crimping part; gold-plated

RoHS compliance

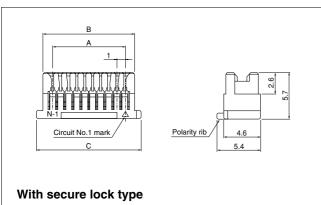
Contact	Crimping machine	Applicator				
Contact		Crimp applicator	Dies	Crimp applicator with dies		
SSHL-003GA1-P0.2	AP-K2N	MKS-L-10-3	MK/SSH/L-003-02	APLMK SSHL002-02		
		*MKS-SC	SC/SSH/L-003-02	APLSC SSH/L003-02		

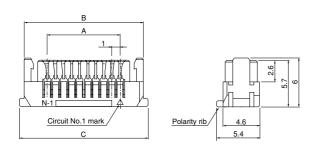
Note: *Strip-crimp applicator

Contact JST for applicable wires in case that it is not usable due to wire size.

SHLD CONNECTOR

Housing





Circuits	Model No.	Dii	Q'ty / bag			
		А	В	С	Q IY / Day	
20	SHLDP-20V-S(B)	9.0	11.4	13.0	3,500	
30	SHLDP-30V-S(B)	14.0	16.4	18.0	2,500	
40	SHLDP-40V-S(B)	19.0	21.4	23.0	2,000	
50	SHLDP-50V-S(B)	24.0	26.4	28.0	1,500	
Material						
PBT, UL94V-0, natural (white)						

RoHS compliance

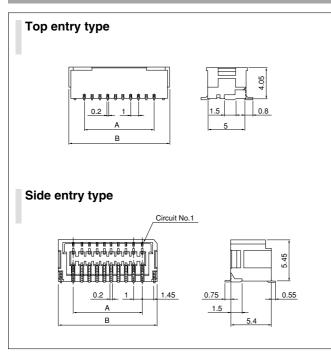
With secure lock type

Circuits	Model No.	Di	Othe / has		
		А	В	С	Q'ty / bag
20	SHLDP-20V-S-1(B)	9.0	14.7	15.7	3,000
30	SHLDP-30V-S-1(B)	14.0	19.7	20.7	2,000
40	SHLDP-40V-S-1(B)	19.0	24.7	25.7	1,500
50	SHLDP-50V-S-1(B)	24.0	29.7	30.7	1,200

Material PBT, UL94V-0, natural (white)

RoHS compliance

Shrouded header



Circuits	Model No.		Dimensions (mm)		Q'ty / reel	
	Top entry type	Side entry type	Α	В	Top type	Side type
20	BM20B-SHLDS-G-TFT	SM20B-SHLDS-G-TF	9.0	13.0	1,400	1,000
30	BM30B-SHLDS-G-TFT	SM30B-SHLDS-G-TF	14.0	18.0	1,400	1,000
40	BM40B-SHLDS-G-TFT	SM40B-SHLDS-G-TF	19.0	23.0	1,400	1,000
50	BM50B-SHLDS-G-TFT	SM50B-SHLDS-G-TF	24.0	28.0	1,400	1,000

Material and Finish

Contact: Phosphor bronze, nickel-undercoated, gold-plated Wafer: PA, UL94V-0, natural (ivory) Solder tab: Brass, copper-undercoated, tin-plated (reflow treatment)

RoHS compliance This product displays (LF)(SN) on a label.